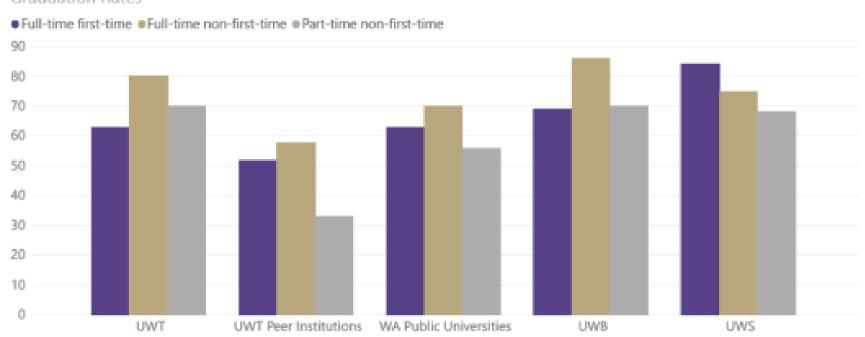




UW Tacoma vs. Benchmark Institutions (IPEDS)

Graduation Rates



Graduation rates from 2017 are 6-year for first-time in college students (2011 cohort) and 4-year for non-first time in college students (2013 cohort).

ACADEMIC RETENTION PLAN: ORGANIZING VALUES

- Retention and graduation is necessary, but not sufficient, for student success
- Retention and graduation is a responsibility of all leaders, faculty, staff, and students at UW Tacoma
- The ARP is evidence-driven, action-oriented, and studentcentered



NEW RETENTION DASHBOARD



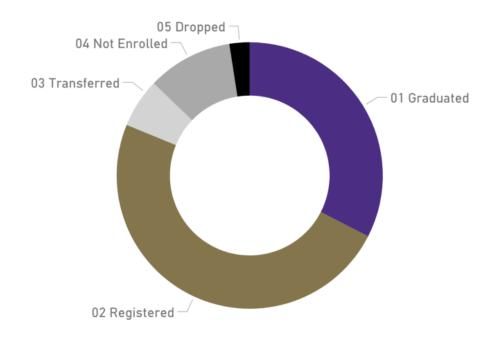
10/23/2019 Today

8746

Academic Retention Plan

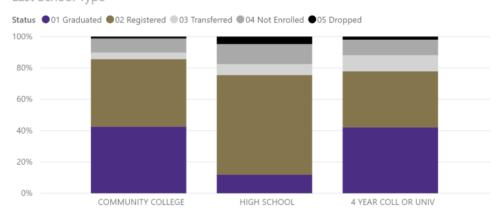
Student Count

Overall Student Status

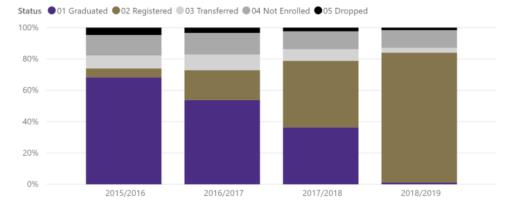


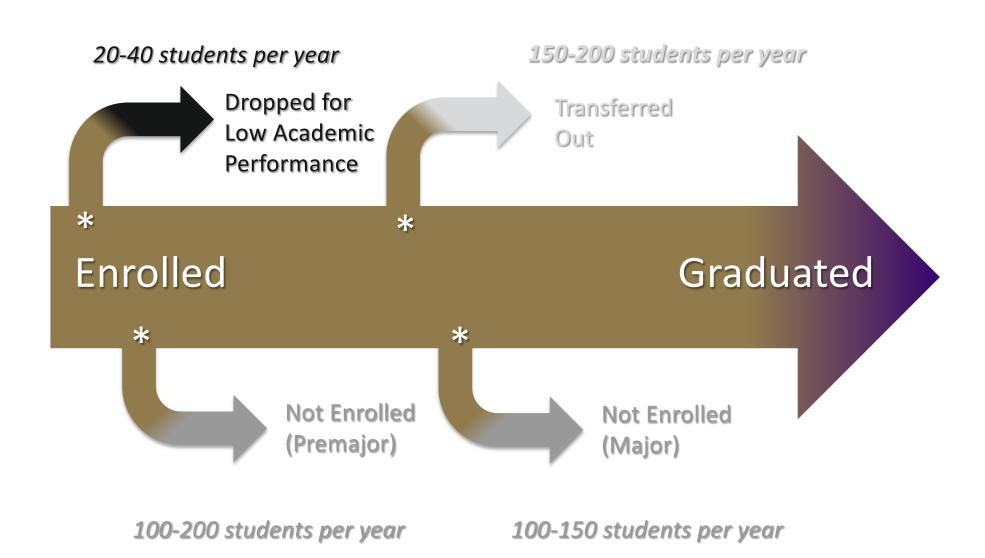
Visualizations from live data in SDB.

Last School Type



Starting Cohort





SOME INTERESTING FINDINGS (SO FAR)

- > Some strong **predictors** of students at risk to leave include registration holds, withdrawals, academic warnings
- About half of students who transfer out of UWT go to Technical and Community Colleges
- > Students leave within their **first 3-5 quarters** at UWT (transfer and drop early in tenure at UWT)
- > Equity gaps are higher for Native American and Hawaiian Pacific Islander students, and students from HS with higher free lunch rates; smaller for first generation students, part-time students, gender



IMMEDIATE ACTIONS

- > Completion Coaches
- > Comprehensive Care System



NEW AND CONTINUING RETENTION PROGRAMMING (EXAMPLES)

- > Outreach to at-risk students
- > RISE Scholars
- > Affinity Welcome Meetings
- > Peer Success Mentors
- > Embedded Tutoring

